

Mission report of CLTP 8

~~CLTP 8 Team HMT3~~

Daiki Nagata Aoki Ryohei Hyoukawa Satoshi

Content

Mission Statement

Mission Requirement(s)

The Satellite System

Bus System

Payload System

Mission Sequence

Validation and Verification Plan/Testing

Flight Results

First Attempt

Second Attempt

Conclusion

Recommendation and Future Plan (Mission)

Feedback and Recommendation (CLTP)




• These days, micro satellite are spreading all over the world.

• The outer structure is very small due to the satellite

itself is small.


• We decide to focus to evaluate the strength of outer structure.





Mission statement

- We will search the structure forth, enough to endure shock at parachute deployment and shock at fall
 - We will detect the amount of deformation when it dropped on ground



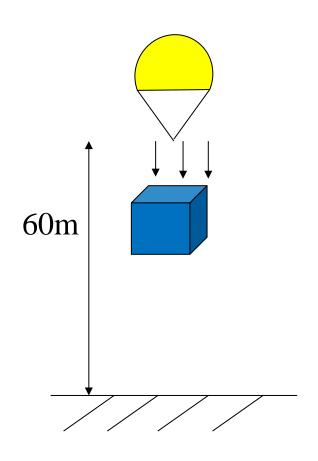


About experiment

HEPTA-SAT drop on ground from height 60m

What will become the HEPTA-SAT after it dropped impact?

We thought it search to structure forth





About experiment 2

Bend sensor $\times 3$

Using the reason ••• HEPTA-SAT bend by known
That structure of force measured.







About the bent sensor

The front



Flexible bent sensor





We use three bent sensor.

While HEPTA-Sat is descending, it will detect the deformation of amount of structure.



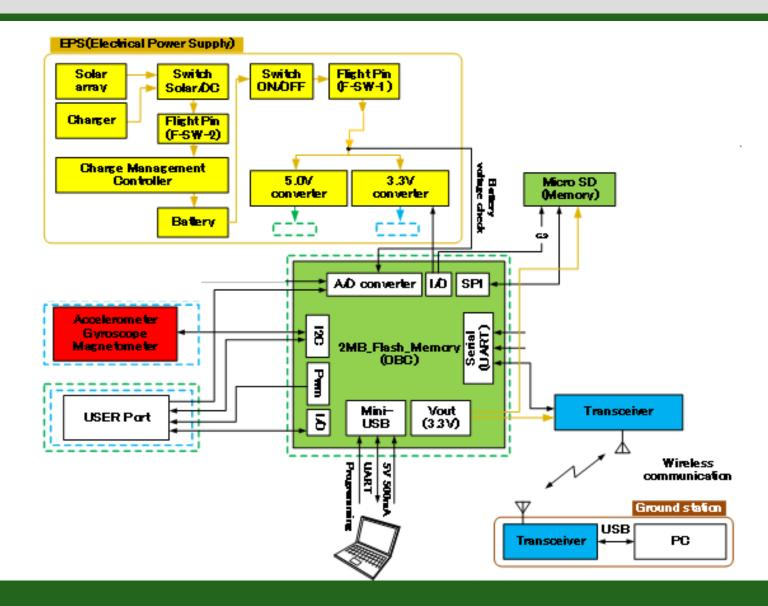
Minimum	(1) We get data from one bent sensor
success	
Full Success	(2) We get data from all bent sensor
Extra Success	(3) We finish the analysis of data of bent sensor



Mission requirement

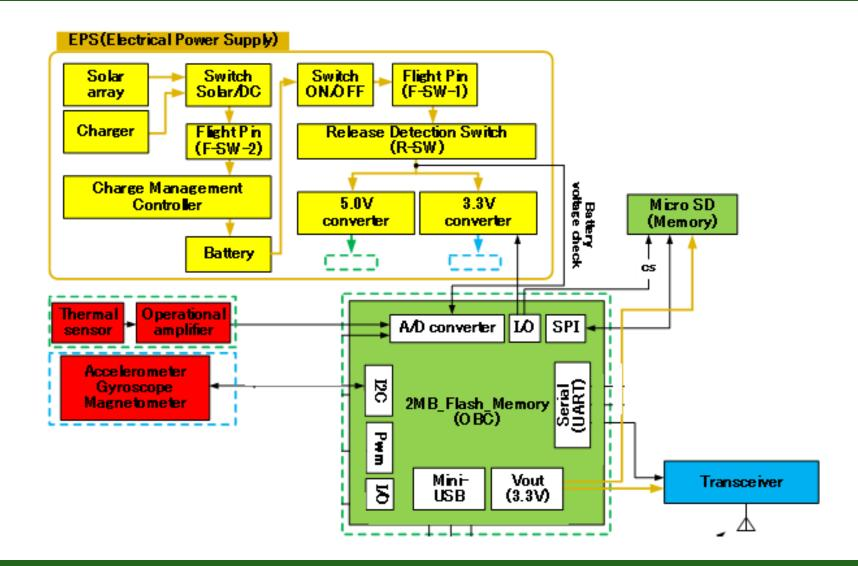
Νο	Event	Requirem ent	Required function		ach ivem entone tim e	tw o tim es
R-1	Standby tim e phase	Battery voltage is enogh	than 4.0v	charge the battery before launch	0	0
		S ize is enogh sm oll to put in the case of drone	sm oller than the case		0	0
		hot launch	no flightp in	rep lace the flightp in	0	0
R –2	Launch phase	Up link the start com and	crucial transm ission by		0	0
		to HEPTASAT	Xbee	X bee transm ission test	0	0
		3.12. 17.67.1	71.5 G		0	0
	m ission phase	take a data of one sensor	bend sensor	sensor system operation	0	X
						no reaction
		take a data of three sensors	bend sensor	sensor system operation	X	X
					no reaction	no reaction
		downlink posture of HEPTASAT	crucial transmission by X bee	X bee transm ission test	X	X
		dow n link sensor values of	crucial transm ission by		cutoff	cutoff
R –3			_	X bee transm ission test	X	X
		HEPTASAT	Xbee		cutoff	cutoff
		getvalues from sensors	crucia l ab ionn iscs	check the elements one by one	0	0
		enogh decelation	crucia Lopenning of parachute	parachute open ing test	0	0
		save the values to SD card	crucial saving of the values	SD saving test	0	× not read ing data
R –4	an a lys is	change be				

System Architecture



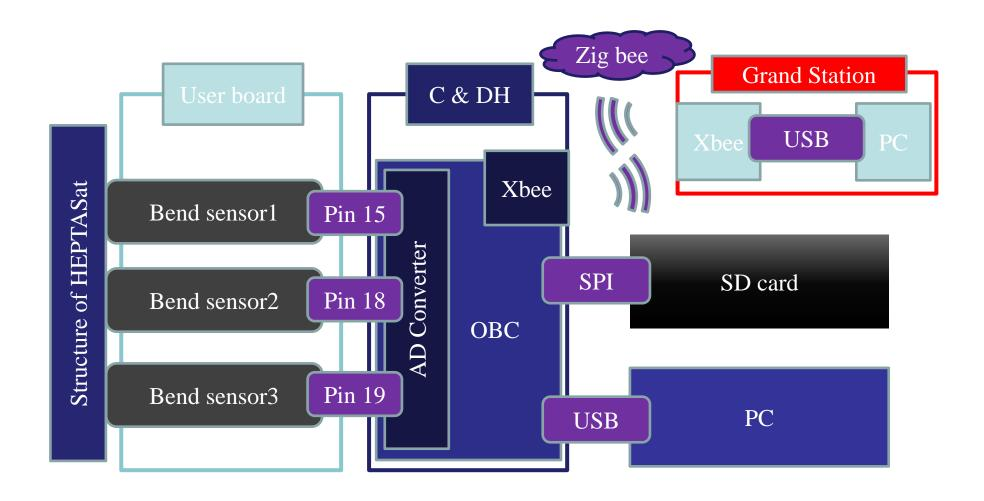


Bus Subsystems





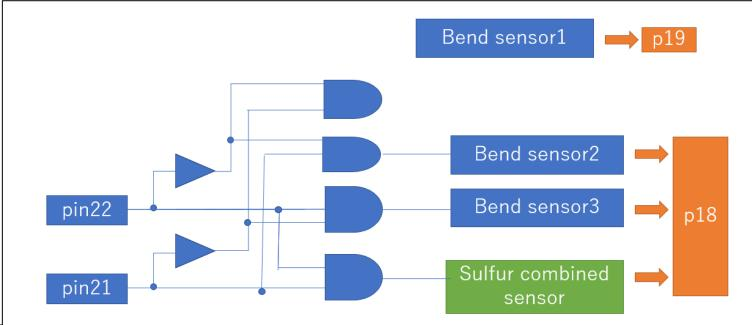
Payload Subsystem Architecture






How about the additional boards?

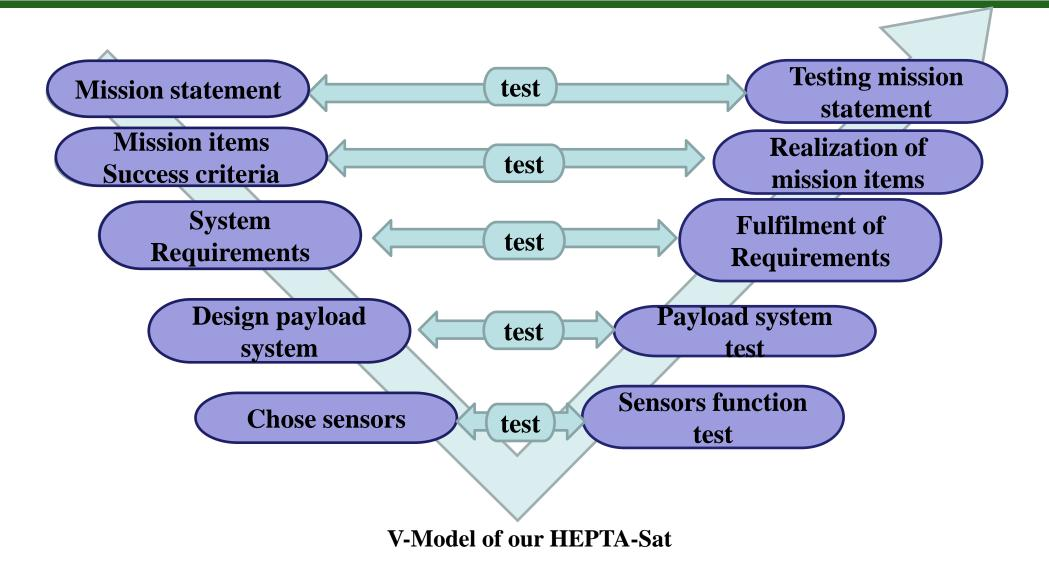
- Our development was delayed.
- We found another analog pin of mbed.
- Sensitivity of sulfer sensor was not enough.







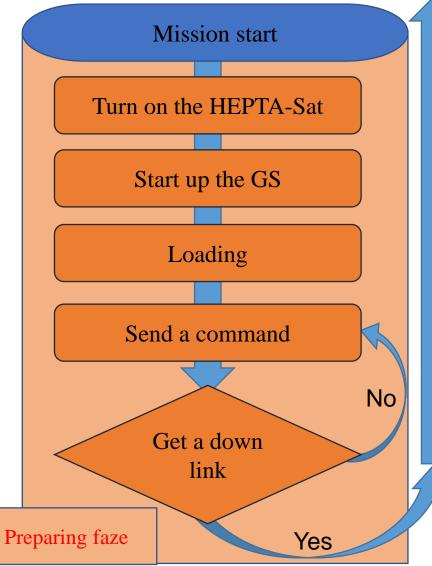
Validation and Verification Plan/Testing

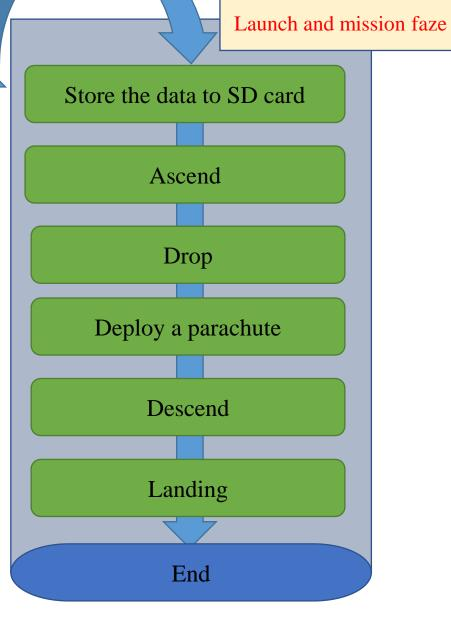






Mission Sequence

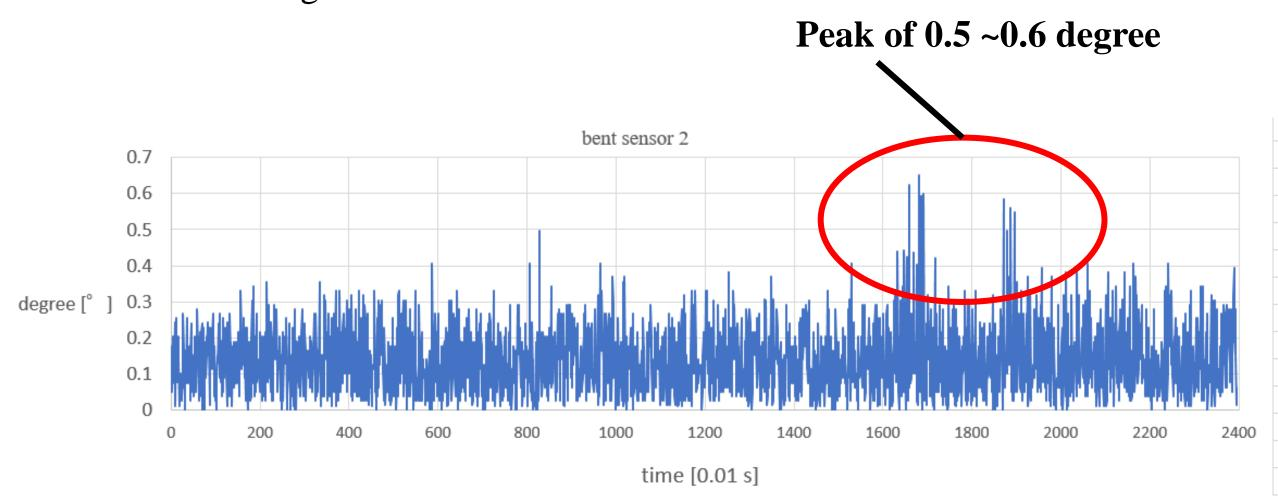




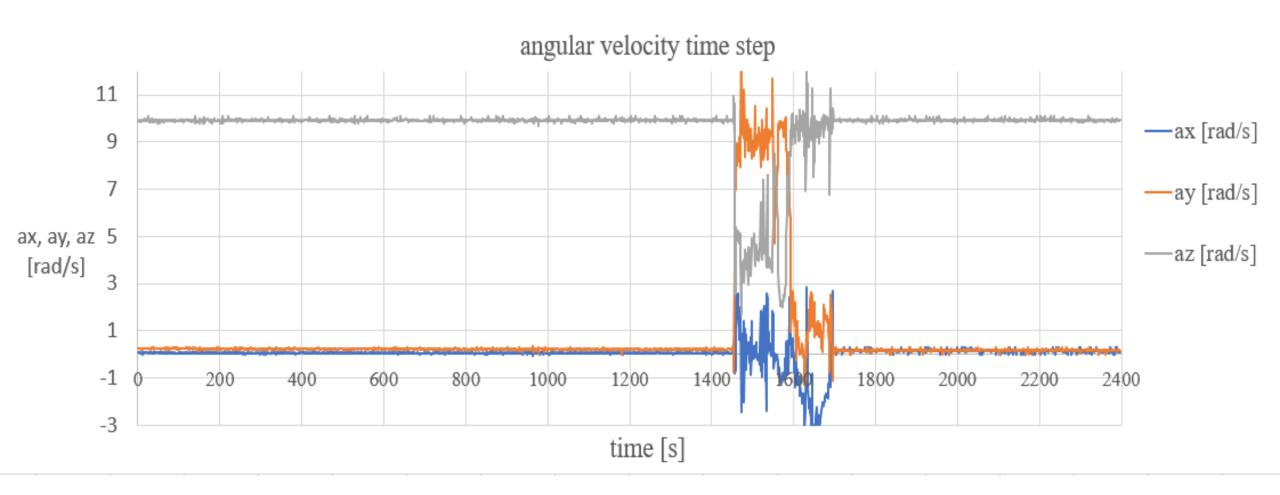
Do not Reproduce without Permission. Copyright: 2017 Nihon University



We succeed to get the one bent sensor data.









We cannot get the data of bent sensor data.

During the mission, we lost downlink through "teratarm" and the data stored in SD card is incorrect.

We have a communication trouble and bent sensor trouble.

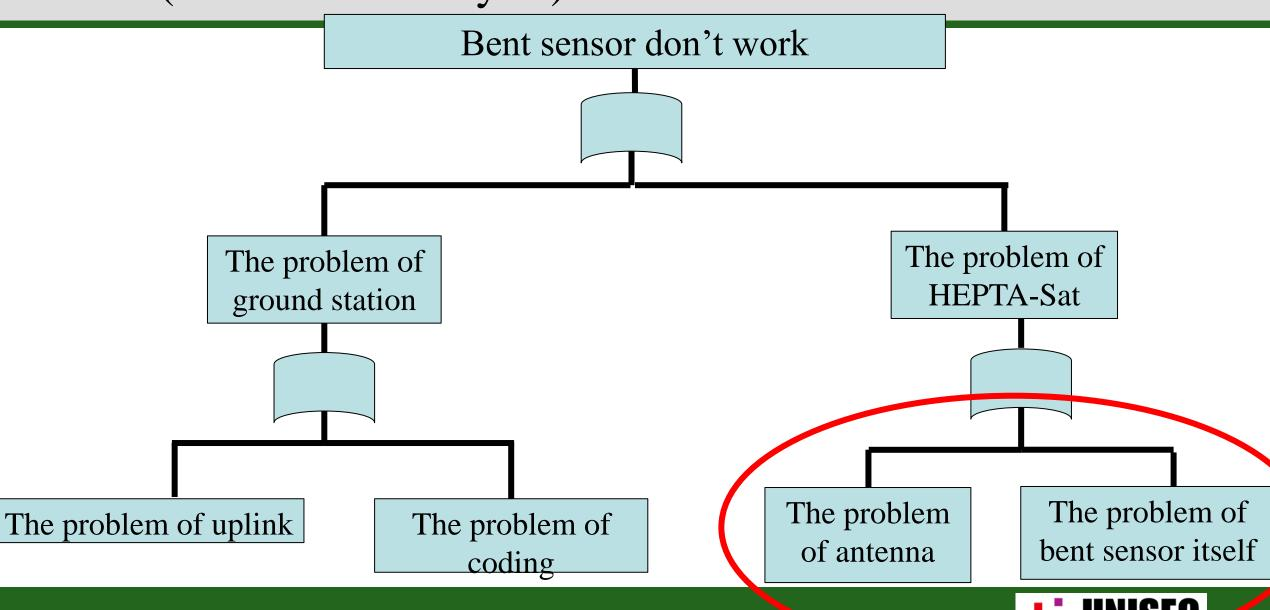


Mission criteria

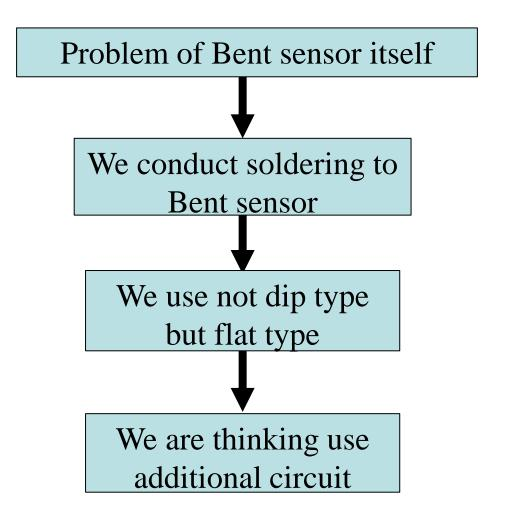
Parameter	Criteria	Mission result
Minimum success	(1) We get data from one bent sensor	OK
Full Success	(2) We get data from all bent sensor	Not X All bent sensor has not work.
Extra Success	(3) We finish the analysis of data of bent sensor	Partly **

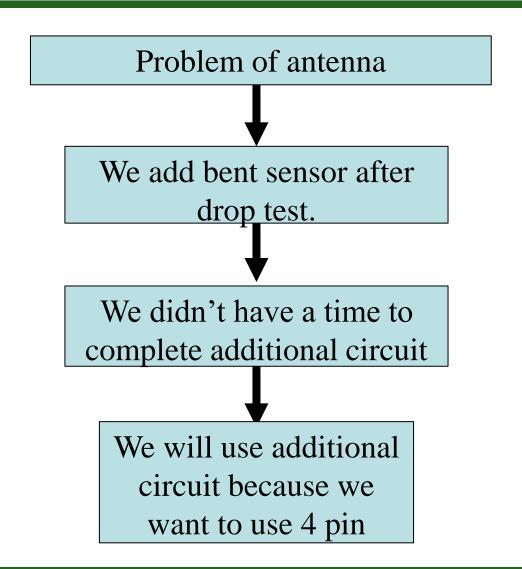


FTA (False Tree Analysis)



FTA (False Tree Analysis)







FTA (False Tree Analysis)

We are thinking use additional circuit We didn't think whether this process is appropriate or not We use not dip type but flat type We should check the pin.

From point of view of system engineering,

- We should check the usage of bent sensor is appropriate or not.
- When we decide to make additional circuit, we should check this decision is suitable or not.



Conclusions

•Through our mission, we can get minimum success. However, only one bent sensor of result is difficult to calculate internal stress.

• We cannot reach the full success.

There are two reasons.

One is failure of antenna and other is failure of bent sensor itself.



Recommendation and Future Work (Mission)

•When our HEPTA-Sat drop directly to the ground 1st time, we assume HEPTA- Sat has damaged. That is why the bent sensor which has work 1st drop has not work 2nd drop.

That is because we recommend you to catch the HEPTA-Sat as much as possible.

• As future work, we should analysis the degree data to force data in more detail.



• Through this CLTP Program, TA of Nihon University help us many times kindly.

• If the drop test in gym has conducted one days late, our mission will be work more and more.





